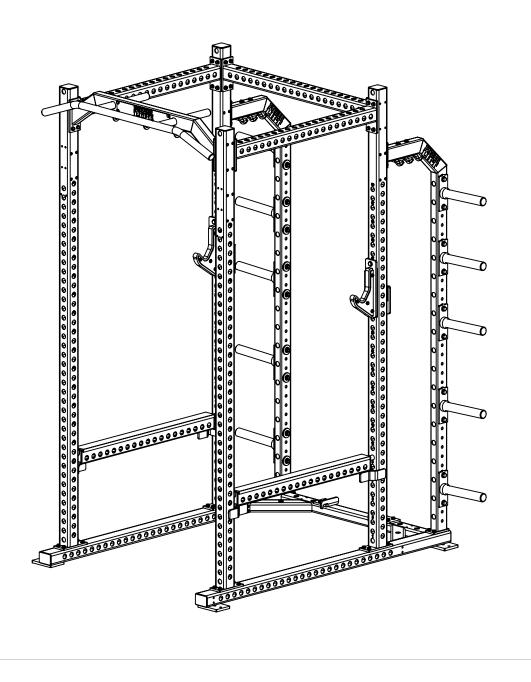
# **3x3 Power Rack**



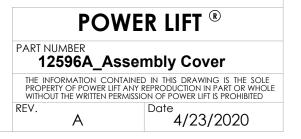
#### Assembly notes:

Fasteners provided to assemble machine: (72) 3/8"X3/4" Flange Bolts (4) 3/8"X4" Bolts

Tools required (Not Included):

- 9/16" Open-End Wrench
- 9/16" Socket
- 3/4" Open-End Wrench
- 3/4" Socket
- 4 ft ladder (recommended)

Note: When assembling unit DO NOT tighten any fasteners until specified.



#### Instructions

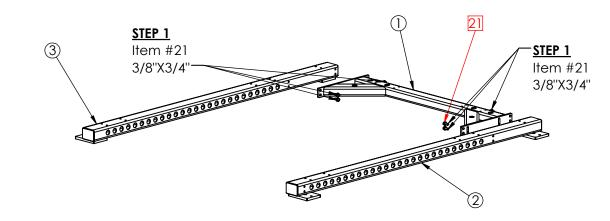
1.) Assemble item 1 to item 3 using (4) 3/8"X3/4" flange bolts provided.

2.) Assemble item 2 to item 1 using (4) 3/8"X3/4" flange bolts provided. (Tighten all bolts)

Note: When assembling unit DO NOT tighten any remaining fasteners until specified.

#### Hardware Detail

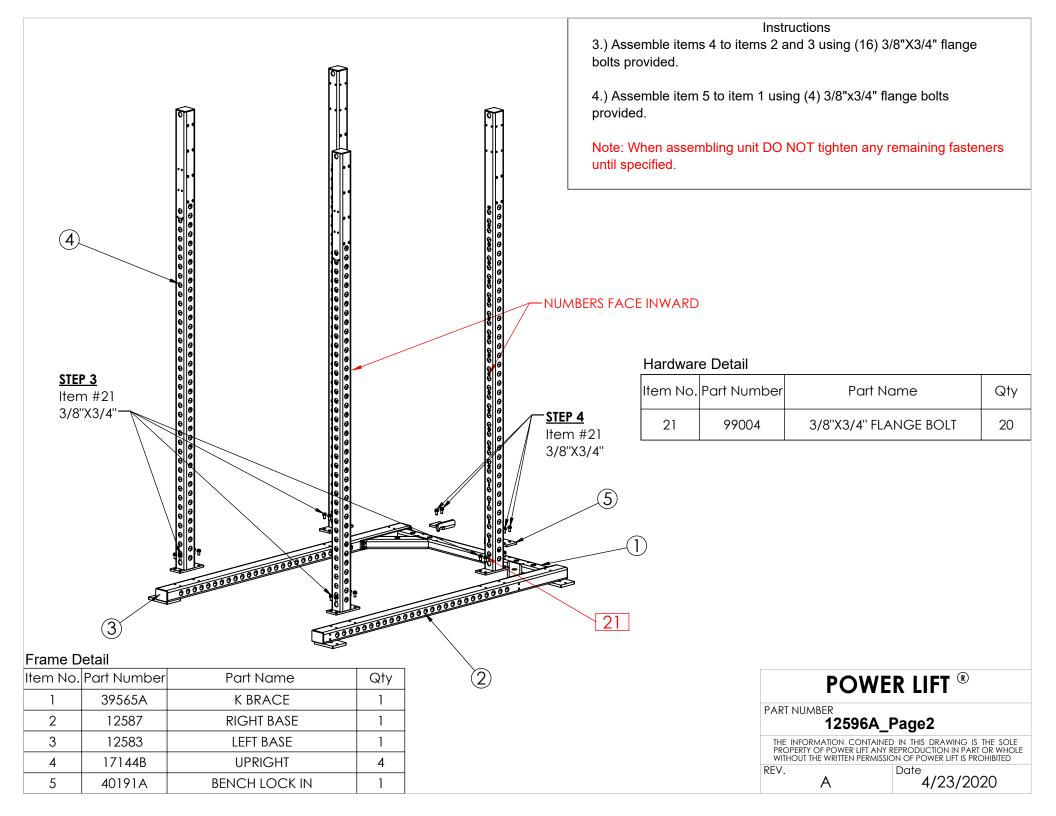
ltem No.	Part Number	Part Name	Qty
21	99004	3/8"X3/4" FLANGE BOLT	8

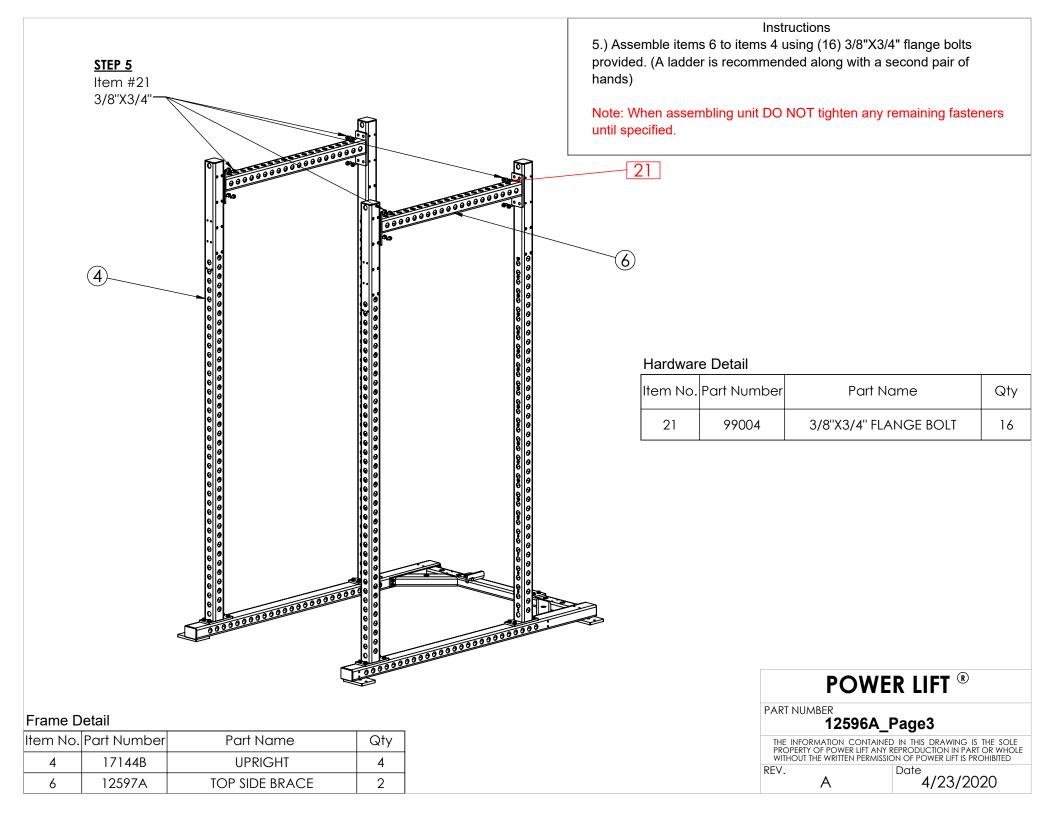


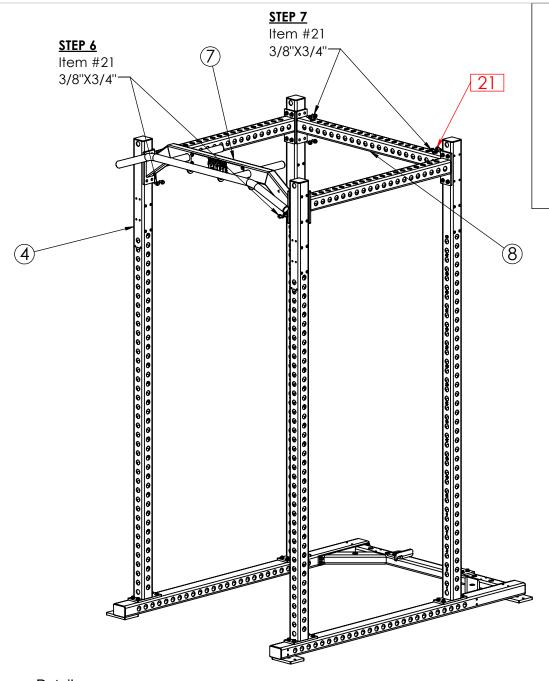
#### Frame Detail

ltem No.	Part Number	Part Name	Qty
1	39565A	K BRACE	1
2	12587	RIGHT BASE	1
3	12583	LEFT BASE	1









#### Instructions

6.) Assemble item 7 to items 4 using (8) 3/8"X3/4" flange bolts provided. (A ladder is recommended along with a second pair of hands)

7.) Assemble item 8 to items 4 using (8) 3/8"X3/4" flange bolts provided. (A ladder is recommended along with a second pair of hands)

Note: When assembling unit DO NOT tighten any remaining fasteners until specified.

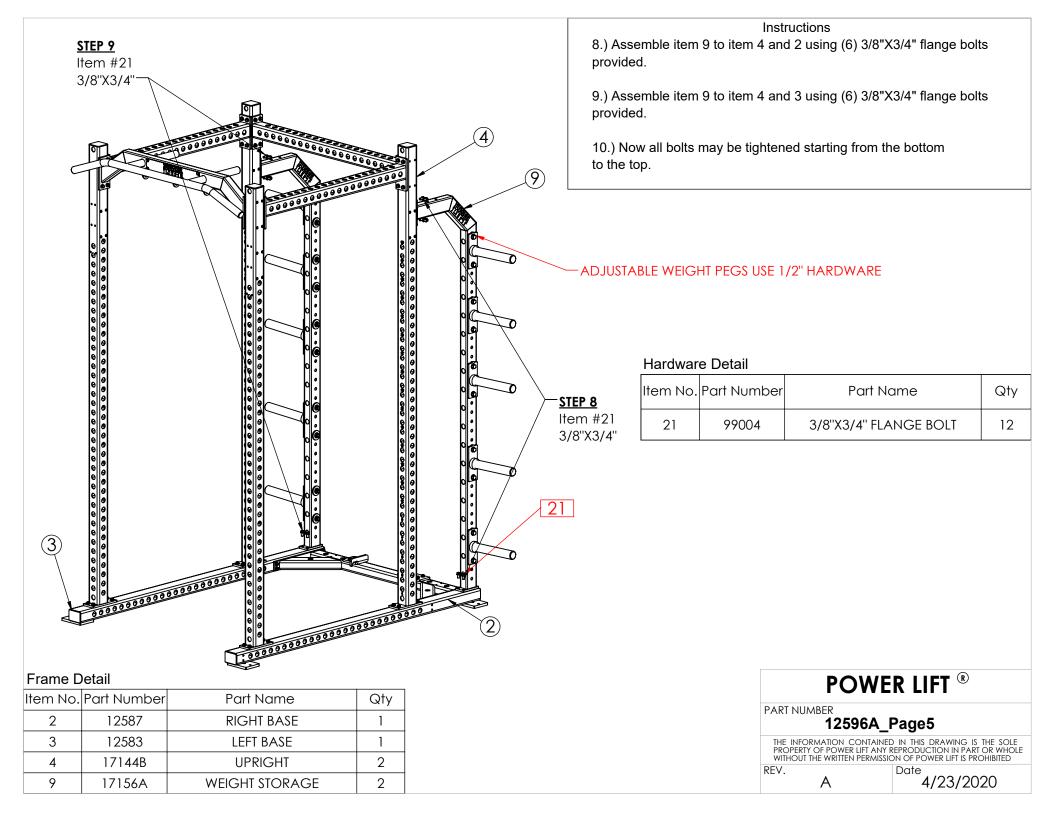
### Hardware Detail

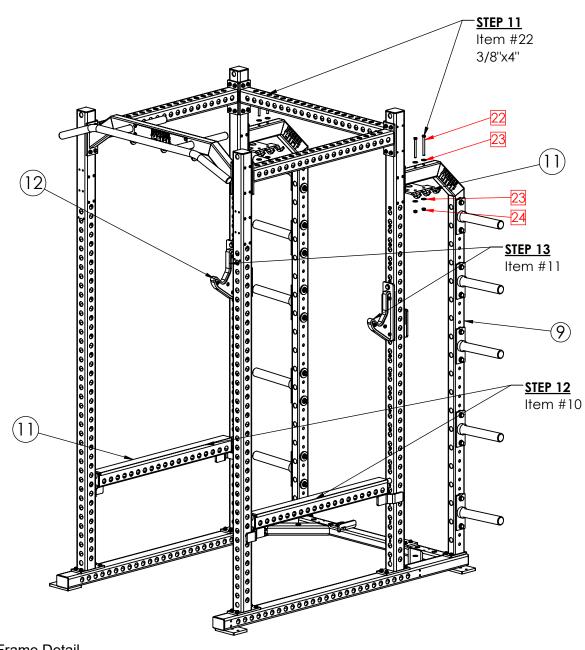
ltem No.	Part Number	Part Name	Qty
21	99004	3/8"X3/4" FLANGE BOLT	16

POWER LIFT ®		
PART NUMBER 12596A_Page4		
THE INFORMATION CONTAINED IN THIS DRAWING IS THE SOLE PROPERTY OF POWER LIFT ANY REPRODUCTION IN PART OR WHOLE WITHOUT THE WRITTEN PERMISSION OF POWER LIFT IS PROHIBITED		
REV. A	Date 4/23/2020	

## Frame Detail

Item No.	Part Number	Part Name	Qty
4	17144B	UPRIGHT	4
7	12506A	CHIN BAR	1
8	12602A	REAR TOP BRACE	1





## Instructions 11.) Assemble items 10 to items 9 using (4) 3/8"X4" bolts provided.

- using (4) 3/8"X4" bolts provided. (tighten bolts)
- 11.) Place items 10 on to rack uprights.
- 12.) Place item 11 on to rack uprights.

# Hardware Detail

ltem No.	Part Number	Part Name	Qty
22	99549	3/8"X4" BOLT	4
23	99531	3/8" FLATWASHER	8
24	99540	3/8" NUT	4

POWER LIFT ®		
PART NUMBER 12596A_Page6		
THE INFORMATION CONTAINED IN THIS DRAWING IS THE SOLE PROPERTY OF POWER LIFT ANY REPRODUCTION IN PART OR WHOLE WITHOUT THE WRITTEN PERMISSION OF POWER LIFT IS PROHIBITED		
REV.	Date 4/23/2020	

## Frame Detail

ltem No.	Part Number	Part Name	Qty
9	17156A	WEIGHT STORAGE	2
10	17080PL	bar and band storage	2
11	12603A	SAFETY BAR	2
12	32668A	BAR CATCH PAIR	1